

TEST REPORT

Item No.: WTU18U11127993P-1

Product Name: Power supply

Type / Model: GTM96180

Client: GlobTek,Inc.

Test Type: Commissioned Test

WALTEK SERVICES (UZHOU) CO., LTD.



TEST REPORT

WTU18U11127993P-1 Reference No.....:

Applicant..... GlobTek,Inc.

186 Veterans Dr. Northvale, NJ 07647 USA Address

Manufacturer: GlobTek (Suzhou) Co., Ltd

Building 4, No. 76, Jin Ling East Rd., Suzhou Industrial Park, Suzhou, JiangSu Address

215021, China

Product Name.....: Power supply

Model No. See model list on page 2 & 4

Qty. 2pcs

Test Environment.....

23°C ±5°C, (50% ± 10%) RH

Standards..... IEC 60529-2013

Test Category Commissioned Test

Solid proof test(IP4X), Water proof test (IPX2) Test Item

Date of Receipt

sample.....

Nov.2nd.2018

Nov.12th,2018 to Nov.13th,2018 Date of Test.....

Nov, 16th, 2018 Date of Issue.....

Test Result: Pass

Remarks:

The results shown in this test report refer only to the sample(s) tested, this test report cannot be reproduced, except in full, without prior written permission of the company.

The report would be invalid without specific stamp of test institute and the signatures of compiler, reviewer and approver.

Prepared By:

Waltek Services (Suzhou) Co., Ltd.

Address: No. 699 Lushan Road, SND. Suzhou 215129, Jiangsu China

Tel: +86 - 512 - 6603 2998 Fax: +86 - 512 - 6603 2668 Email: suz@waltek.com.cn

Compiled by:

Reviewed by:

Angela May

Lynn Shu/Report Clerk

Angelia Zhang// Technical Mange STREWISOn Zhang/Technical Director

pproved by:

Waltek Services (Suzhou) Co., Ltd.

http://www.waltek.com.cn

Page 1 of 12

If Yes, list the related test items and lab information:

Page 2 of 12



List of test items:

Solid proof test (IP4X)	According to test standard IEC 60529- 2013 and customer test requirements	See model list	Pass
Water proof test		See model list	Pass
	(IP4X) Water proof test (IPX2)	(IP4X) According to test standard IEC 60529- Water proof test 2013 and customer test requirements (IPX2)	(IP4X) According to test standard IEC 60529- Water proof test 2013 and customer test requirements See model list

Remarks:


Test items: ---Lab information: --Report number: --

- 1.All models have the same structure except output voltage and current, please see model list as below.
- 2. Rated input of the all models are 100-240V \sim , 50-60Hz, and the difference betweenGT-46120, GTM96060, GTM96180, GT-46180, GT-46240, GTM41076, GT-41052, GT-41080, GT-41081, GT-41135, GT-43007, GT-41062, GT*41080, GTM41134-***, GTM43033-*** series as below list:

Model	Descriptions
GTM41076-06VV-X.X series	were VV can be any rated output voltage between 5 and 30 Vdc and X.X is optional for specifying output voltage deviations, -X.X denotes the optional deviation, subtracted or added from standard output voltage in 0.1 volt increments or blank to indicate the no voltage different.
GT-41052-AABB-X.X series	"AA" is the rated output wattage designation, with a maximum value of "15"; "BB" is the standard rated output voltage designation, with values between "05" to "48"; and, -X.X denotes the optional deviation, subtracted or added from standard output voltage in 0.1 volt increments or blank to indicate the no voltage different.
GT-41080-WWVV-X.X series	WW is the rated output wattage designation, with a maximum value of "18".VV is the standard rated output voltage designation, with a maximum value of "48"X.X denotes the optional deviation, subtracted or added from standard output voltage in 0.1 volt increments or blank to indicate the no voltage different, Actual voltage range is 9 - 48 volts only.
GT-41081-WWVV-X.X series	WW is the rated output wattage designation, with a maximum value of "18"; VV is the standard rated output voltage designation, with a maximum value of "09"; -X.X denotes the optional deviation, subtracted or added from standard output voltage in 0.1 volt increments or blank to indicate the no voltage different.
GT-41135-WWVV-X.X series	WW is the rated output wattage designation, with a maximum value of "12"; VV is the standard rated output voltage designation, with a maximum value of "48"; -X.X denotes the optional deviation, subtracted or added from standard output voltage in 0.1 volt increments or blank to indicate the no voltage different.
GT-43007-WWVV-X.X series	WW is the rated output wattage designation, with a maximum value of "40.8"; VV is the standard rated output voltage designation, with a maximum value of "24"; -X.X denotes the optional deviation, subtracted or added from standard output voltage in 0.1 volt increments or blank to indicate the no voltage different.



Page 3 of 12





GT-41062-AABB-X.X series	AA denotes the maximum rated wattage, either "13" or "18",BB denotes the standard maximum rated voltage, which may be 5.0-24.0 Vdc as shown in the ratings table, -X.X denotes the optional deviation, subtracted or added from standard output voltage in 0.1 volt increments or blank to indicate the no voltage different.
white while while we	The 1st "*" part can be 'M' or '-' or 'H' for market identification and not related to safety. The 2nd "*" part denotes the rated output wattage designation, which can be "01" to "18", with interval of 1.
GT*41080-**** series	The 3rd "*" part denotes the standard rated output voltage designation, which can be "07", "11" "17.9", "30", "38" and "48". Each standard rated output voltage designation corresponds to a transformer model. Each transformer model is identical in insulation construction including clearance and creepage except number of turns per coil.
	The 4th "*" part is optional, which can be "-0.1" to "-12" with interval of 0.1 to denote voltage deviation or blank to indicate no voltage different. The result by subtracting the deviation value from the standard rated output voltage denotes the rated output voltage, with a range of $5-48$ volts.
	M can be "M" or "-" for market identification and not related to safety
	The 1st "*" denote the rated output wattage designation, which can be "01" to "06", with interval of 1.
TELL TELL STEP OUT	The 2nd "*" denote the standard rated output voltage designation, which can be "03", "04", "06", "12", "15", "18", "24", "36" or "48".
ex writer writer will	The last "*" is optional deviation, subtracted from standard output voltage, which can be "-0.1" to "-11.9" with interval of 0.1, or blank to indicate no voltage different.
	The last "**" together denote the output voltage, with a range of 3.3 - 48 volts.
Mer Mr. Mr. M.	M can be "M" or "-" for market identification and not related to safety
	The 1st "*" part denotes the rated output wattage designation, which can be "01" to "06", with interval of 1.
TEX WATER WATER	The 2nd "*" part denotes the standard rated output voltage designation, which can be "03", "04", "06", "12", "15", "18", "24", "36" or "48". These standard rated output voltage designations correspond to three
	transformer models. Each transformer model is identical in insulation construction including clearance and creepage except number of turns
	per coil. The 3rd**" part is optional, which can be "-0.1" to "-11.9" with interval of 0.1 to denote voltage deviation or blank to indicate no voltage different. The result by subtracting the deviation value from the standard rated output voltage denotes the rated output voltage, with a range of 3 – 48
The Mary Mary And	volts. WW is the standard output wattage, with a maximum value of 12". VV is the standard rated output voltage designation, with a maximum
GT-46120-WWVV-X.XX- W2Z*****	value of "48", which can be 05,06,09,12,15,24,36,48X.XX denote the output voltage differentiator, subtracting X.XX volts from standard output voltage VV in 0.01V increments, the actual output voltage range is 5-48V, blank is to indicate the no voltage different. Z denote type of plug and can be E for European plug, U for British plug,blank for North American/Japan/Taiwan plug, C for Chinese plug, A for Australia plugW2Z can be optional, when it is blank, denote to be
GT-46120-WWVV-X.XX- W2Z*****	-X.XX denote the output voltage differentiator, subtracting from standard output voltage VV in 0.01V increments, the a voltage range is 5-48V, blank is to indicate the no voltage di Z denote type of plug and can be E for European plug, I plug, blank for North American/Japan/Taiwan plug, C for C



GT-46180-WWVV-X.XX*****	WW is the standard output wattage, with a maximum value of "18", VV is the standard rated output voltage designation, with a maximum value of "24"; which can be 05,09,12,15,18,24. -X.XX denote the output voltage differentiator, subtracting X.X volts from standard output voltage VV in 0.01V increments, the actual output voltage rang is 5-24V, blank is to indicate the no voltage different. Each * = 0-9 or A-Z or ()[] - or blank for marketing purposes.
GT*41134****** and GT*96060******	The 1st "*" part can be 'M' or '-' or 'H' for market identification and not related to safety. The 2nd "*" part can be "-" or "CC","-" = Constant Voltage Model, CC = Constant Current Model. The 3rd "*" denotes the rated output wattage designation, which can be "01" to "06", with interval of 1. The 4th "*" denotes the standard rated output voltage designation, which can be "03", "04", "06", "12", "15", "18", "24", "36" or "48". The 5th "*"is optional deviation, subtracted from standard output voltage, which can be "-0.1" to "-11.9" with interval of 0.1, or blank to indicate no voltage different. The 4th "*" and 5th "*" together denote the output voltage, with a range of 3.3 - 48 volts. The 6th "*" =Blank means directly plug in model series, The last * denote any six character = 0-9 or A-Z or ()[] or - or blank for marketing purposes.
mile until u	The 1st "*" part can be 'M' or '-' or 'H' for market identification and not related to safety. The 2nd"*" can be 96180. The 3rd "*" denotes the rated output wattage designation, which can be "01" to "36", with interval of 1. The 4th "*" denotes the standard rated output voltage designation, when the 2nd"*" = 96180 which can be "07", "11", "17.9", "30", "38", "48", "54" or "56"; The 5th "*"is optional deviation, subtracted from standard output voltage, which can be "-0.01" to "-12.0" with interval of 0.01, or blank to indicate no voltage different. The 4th "*" and 5th "*" together denote the output voltage, with a range of 5 - 56 volts. The 6th"*"= blank, it means wall plug in with interchangeable blade. The last * denote any six character = 0-9 or A-Z or ()[] or — or blank for marketing purposes.
GT-46240-WWVV-X.XX*****	WW is the standard output wattage, with a maximum value of "24", VV is the standard rated output voltage designation, with a maximum value of "24";which can be 12,15 and 24. -X.XX denote the output voltage differentiator, subtracting X.X volts from standard output voltage VV in 0.01V increments, the actual output voltage rang is 12-24V, blank is to indicate the no voltage different. Each * = 0-9 or A-Z or ()[] - or blank for marketing purposes.

Reference No.: WTU18U11127993P-1 Page 5 of 12



Solid proof test (IP4X)

1. Test standard:

According to test standard IEC 60529-2013, section 13 and customer test requirements

2.Test Method:

- 1)The object probe of 1,0 mm Ø, shall not penetrate at all
- 2) Test force: 1 N ± 10 %

3.Acceptance Conditions:

After the test, The protection is satisfactory if the full diameter of the probe specified does not pass through any opening.

4.Test Result:

After the test, The protection is satisfactory if the full diameter of the probe specified does not pass through any opening and the function is normal, meeting customer test requirements.

Page 6 of 12




Appendix I Sample Photos before test:



And the state of t



Appendix II Test Photos:





Appendix III Sample photos after test:



Appendix IV Equipment Used during Test

Function test (GTM96180)

Equipment	Model/Type	Cal. Due Date
DC power supply	DPS1000	2019.07.19

Function test (GTM96180)



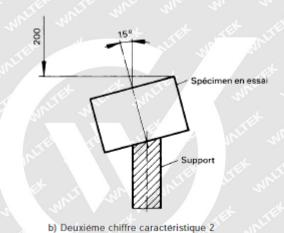
Water proof test (IPX2)

1. Test standard:

According to test standard IEC 60529-2013, section 14.2.2 and customer test requirements

2. Test Method:

1) The envelope is tested for 2.5 minutes in each of the four inclined positions .The positions make an angle of 15 ° on either side of the vertical in two planes orthogonal (see Figure b.)



TER TER LITE ALTE

2)Test time:10 minutes.

3.Acceptance Conditions:

After the test, no water enters the inside of the sample and the function is normal;


4.Test Result:

After the test, the function is normal, meeting customer test requirements.

Page 10 of 12



Appendix I Sample Photos before test:










with with write with the first

Page 11 of 12



Appendix II Test Photos:



June June June Trail

Page 12 of 12



Appendix Ⅲ Sample photos after test:



Appendix IV Equipment Used during Test

Equipment	Model/Type	Cal. Due Date
Water proof test system	FZ-9600	2019.03.30
DC power supply	DPS1000	2019.07.19

Function test

===== The End=====