

Listing Constructional Data Report (CDR)

1.0 Reference a	1.0 Reference and Address								
Report Number	200903072SHA-002	Original Issued:	16-Dec-2020	Revised: None					
Standard(s)	Audio/Video, Information And Communication Technology Equipment - Part 1: Safety Requirements [UL 62368-1:2014 Ed.2] Audio/Video, Information and Communication Technology Equipment - Part 1: Safety Requirements (R2019) [CSA C22.2#62368-1:2014 Ed.2]								
Applicant	GlobTek, Inc.		Manufacturer	GlobTek (Suzhou) Co., Ltd.					
Address	ess 186 Veterans Dr. Northvale, NJ 07647		Address	Building 4. No 76 JinLing East Road, Suzhou Industrial Park, Suzhou, JiangSu, 215021					
Country	USA		Country	China					
Contact	Mike Krakovyak		Contact	Demon Zhou					
Phone	(201)784-1000 Ext.106	3	Phone	86 512 6279 0301 Ext.189					
FAX	(201)784-0111		FAX	86 512 6279 0355					
Email	Krakovyakm@globtek.	<u>us</u>	Email	demon.zhou@globtek.cn					

2.0 Product Description ITE/ICT Power Supply Product GlobTek, Inc. (image only) Brand name Product covered by this report is power supply module. Desktop / wall plug in with interchangeable blade power supply is provided with suitable external enclosure, which is Class I Description or Class II apparatus. Two pieces of outer enclosure are enclosed with ultrasonic welding without screw. The product is not intended to use in the environment which altitude exceed 5000m. GT followed by -, M or H; followed by 96180; followed by -; followed by 01 to 18; followed by 07, 11, 17.9, 30, 38, 48, 54 or 56; may be followed by -0.01 to -12.0; may be followed by -T2, -T2A, -Models T3, -T3A; may be followed by -AP, -PP or -SP; may be followed by any six character. GT*96180-***** Followed by "M" or "-" or "H" for market identification and not related to safety. Followed by "01" to "18" denotes the rated output wattage designation, with interval of 1, "01" stands for 1W, "18" stands for 18W. Followed by "07", "11", "17.9", "30", "38", "48", "54" or "56" denotes the standard rated output voltage designation; Followed by "-0.01" to "-12.0" is optional deviation, subtracted from standard output voltage, with interval of 0.01, or blank to indicate no voltage different. When the fivth "*" is blank, it means wall plug in with interchangeable blade Followed by "-T2" means desktop class II with C8 AC inlet Followed by "-T2A" means desktop class II with C18 AC inlet Model Followed by "-T3" means desktop class I with C14 AC inlet Similarity Followed by "-T3A" means desktop class I with C6 AC inlet May be followed by "-AP" (with baby board) stands for Active POE (full IEEE compliant) May be followed by "-PP" (no baby board) stands for Passive POE May be followed by "-SP" (no baby board) stands for Simple POE May be followed by any six character which can be "0" to "9", "A" to "Z", "-", "()" or "[]" or blank for marketing purposes and have no bearing on safety or compliance. Transformers used in models of GT*96180-***** are with similar construction. In the same model series, the turns of secondary winding may be added or reduced according different output voltage. In the same model series, some non-critical components may be adjusted according different output voltage. The parameters of these components depend on output voltage. Input: $100-240V \sim$, 50-60Hz or 50/60Hz, 0.6A Output: 5-56VDC, Max. 18W Ratings See section 7.0, Illustration 1 for details N/A Other Ratings

Issued: 16-Dec-2020

Report No. 200903072SHA-002 GlobTek, Inc.

Photo 1 - External view for GT*96180 series (desktop)





Photo 2 - External view for GT*96180 series (desktop)



Report No. 200903072SHA-002 GlobTek, Inc.

Photo 3 - External view for GT*96180 series (Interchangeable plug)



Photo 4 - External view for GT*96180 series (Interchangeable plug)



Photo 5 - PCB view for GT*96180 series (Class I)




Photo 6 - PCB view for GT*96180 series (Class I)




Photo 7 - Internal view for GTM96180 series (Class I) with R22, R23 and without R24



Photo 8 - PCB view for GTM96180 series (Class I) with R22, R23 and without R24




Photo 9 - Internal view for GTM96180 series (Class I) without R22, R23 and with R24




Photo 10 - PCB view for GTM96180 series (Class I) without R22, R23 and with R24





Photo 11 - Internal view for GTM96180 series (Class I) without heatsink for D2



Photo 12 - Internal view for GTM96180 series (Class I) without heatsink for D2



Revised: None

Photo 13 - Internal view for GTM96180 series (Class I) without R22, R23 and R24




Photo 14 - PCB view for GTM96180 series (Class I) without R22, R23 and R24




Photo 15 - PCB view for GT*96180 series (Class II)




Photo 16 - PCB for GT*96180 series (Class II)



Photo 17 - PCB view for GT*96180 series (Interchangeable plug)




Photo 18 - PCB view for GT*96180 series (Interchangeable plug)



Photo 19 - External view for GT*96180 POE series




Photo 20 - Internal view for GT*96180 POE series



Photo 21 - Internal view for GT*96180 POE series



Photo 22 - Transformer




Photo 23 - Transformer




Photo 24 - Transformer




Photo 25 - Transformer




Photo 26 - Transformer




Photo 27 - Transformer




Photo 28 - Transformer




Photo 29 - Transformer






Photo 30 - Transformer



Page 18 of 55 Issued: 16-Dec-2020 GlobTek, Inc. Revised: None

3.0 Product Photographs

Photo 31 - Transformer



4.0	.0 Critical Components							
Photo #	Item no.1	Name	Manufacturer/ trademark ²	Type / model ²	Technical data and securement means	Mark(s) of conformity		
			SABIC INNOVATIVE PLASTICS B V	SE1	PPE+PS, V-1, HWI 1, HAI 2, 105°C, min thickness: 2.0mm; Fixed by ultrasonic welding and without opening;	cURus		
			SABIC INNOVATIVE PLASTICS B V	SE1X	PPE+PS, V-1, HWI 0, HAI 0, 105°C, min thickness: 2.0mm; Fixed by ultrasonic welding and without opening;	cURus		
			SABIC INNOVATIVE PLASTICS B V	SE100	PPE+PS, V-1, HWI 2, HAI 0, 95°C, min thickness: 2.0mm; Fixed by ultrasonic welding and without opening;	cURus		
			SABIC INNOVATIVE PLASTICS B V	C2950	PC/ABS, V-0, HWI 3, HAI 0, 85°C, min thickness: 2.0mm; Fixed by ultrasonic welding and without opening;	cURus		
			SABIC INNOVATIVE PLASTICS B V	CX721	PC/ABS, V-0, 5VB, HWI 2, HAI 0, 90°C, min thickness: 2.0mm; Fixed by ultrasonic welding and without opening;	cURus		
			SABIC INNOVATIVE PLASTICS B V	EXCY0098	PC/ABS, V-0, 5VB, HWI 2, HAI 0, 90°C, min thickness: 2.0mm; Fixed by ultrasonic welding and without opening;	cURus		
			SABIC INNOVATIVE PLASTICS B V	945	PC, V-0, HWI 3, HAI 3, 120°C, min thickness: 2.0mm; Fixed by ultrasonic welding and without opening;	cURus		
			SABIC INNOVATIVE PLASTICS B V	940	PC, V-0, HWI 3, HAI 3, 120°C, min thickness: 2.0mm; Fixed by ultrasonic welding and without opening;	cURus		
			SABIC JAPAN L L C	SE1	PPE+PS, V-1, HWI 1, HAI 2, 105°C, min thickness: 2.0mm; Fixed by ultrasonic welding and without opening;	cURus		
			SABIC JAPAN L L C	SE1X	PPE+PS, V-1, HWI 0, HAI 0, 105°C, min thickness: 2.0mm; Fixed by ultrasonic welding and without opening;	cURus		
1	1	Enclosure	SABIC JAPAN L L C	SE100	PPE+PS, V-1, HWI 2, HAI 0, 95°C, min thickness: 2.0mm; Fixed by ultrasonic welding and without opening;	cURus		
			SABIC JAPAN L L C	C2950	PC/ABS, V-0, HWI 3, HAI 0, 85°C, min thickness: 2.0mm; Fixed by ultrasonic welding and without opening;	cURus		
			SABIC JAPAN L L C	CX721	PC/ABS, V-0, 5VB, HWI 2, HAI 0, 90°C, min thickness: 2.0mm; Fixed by ultrasonic welding and without opening;	cURus		
			SABIC JAPAN L L C	EXCY0098	PC/ABS, V-0, 5VB, HWI 2, HAI 0, 90°C, min thickness: 2.0mm; Fixed by ultrasonic welding and without opening;	cURus		

Issued: 16-Dec-2020

4.0 (I.0 Critical Components							
Photo #	Item no.1	Name	Manufacturer/ trademark ²	Type / model ²	Technical data and securement means	Mark(s) of conformity		
			SABIC JAPAN L L C	945	PC, V-0, HWI 3, HAI 3, 120°C, min thickness: 2.0mm; Fixed by ultrasonic welding and without opening;	cURus		
			SABIC JAPAN L L C	940	PC, V-0, HWI 3, HAI 3, 120°C, min thickness: 2.0mm; Fixed by ultrasonic welding and without opening;	cURus		
			TEIJIN CHEMICALS LTD	LN-1250P	PC, V-0, HWI 3, HAI 0, 115°C, min thickness: 2.0mm; Fixed by ultrasonic welding and without opening;	cURus		
			TEIJIN CHEMICALS LTD	LN-1250G	PC, V-0, HWI 3, HAI 0, 115°C, min thickness: 2.0mm; Fixed by ultrasonic welding and without opening;	cURus		
			SABIC INNOVATIVE PLASTICS B V	HF500R	PC, V-0, HWI 1, HAI 3, 115°C, min thickness: 2.0mm; Fixed by ultrasonic welding and without opening;	cURus		
			CHI MEI CORPORATION	PA-765A	ABS, V-0, 5VB, HWI 3, HAI 0, 80°C, min thickness: 2.0mm; Fixed by ultrasonic welding and without opening;	cURus		
			CHI MEI CORPORATION	PC-540	PC/ABS, V-0, HWI 3, HAI 3, 70°C , min thickness: 2.0mm; Fixed by ultrasonic welding and without opening;	cURus		
			Various	1185	Min. 24AWG, min. 300Vac, min. 80°C	cURus		
			Various	2464	Min. 24AWG, min. 300Vac, min. 80°C	cURus		
2	2	Output cord	Various	2468	Min. 24AWG, min. 300Vac, min. 80°C	cURus		
			Various	Various	Min. 24AWG, min. 300Vac, min. 80°C, performance parameter shall be equal to 1185, 2464 or 2468.	cURus		

4.0 Critical Components Photo Mark(s) of Manufacturer/ Item Technical data and securement conformity Name Type / model² no.1 trademark² means # ZHEJIANG LECI 250VAC, 2.5A, standard sheet C6 **ELECTRONICS** DB-6 cURus type CO LTD **RICH BAY CO** 250VAC, 2.5A, standard sheet C6 R-30790 cURus LTD type SUN FAIR **ELECTRIC WIRE** 250VAC, 2.5A, standard sheet C6 S-02 cURus & CABLE (HK) CO LTD **TECX-UNIONS** 250VAC, 2.5A, standard sheet C6 TECHNOLOGY TU-333 cURus type CORP RONG FENG 250VAC, 2.5A, standard sheet C6 RF-190 cURus INDUSTRIAL CO type LTD **INALWAYS** 250VAC, 2.5A, standard sheet C6 0724 cURus CORP type ZHE JIANG BEI **ER JIA** 250VAC, 2.5A, standard sheet C6 ST-A04-002 cURus **ELECTRONIC CO** type LTD **SHENZHEN** DELIKANG 250VAC, 2.5A, standard sheet C6 **ELECTRONICS** CDJ-2 cURus type TECHNOLOGY CO LTD ZHEJIANG LECI 250VAC, 10A, standard sheet C14 ELECTRONICS **DB-14** cURus type CO LTD RICH BAY CO 250VAC, 10A, standard sheet C14 R-301SN cURus LTD SUN FAIR **ELECTRIC WIRE** 250VAC, 10A, standard sheet C14 S-03 cURus & CABLE (HK) type CO LTD TECX-UNIONS 250VAC, 10A, standard sheet C14 **TECHNOLOGY** TU-301-S cURus type CORP **TECX-UNIONS** 250VAC, 10A, standard sheet C14 TECHNOLOGY TU-301-SP cURus 5 3 Appliance inlet CORP **RONG FENG** 250VAC, 10A, standard sheet C14 INDUSTRIAL CO SS-120 cURus type LTD **INALWAYS** 250VAC, 10A, standard sheet C14 0711 cURus CORP ZHE JIANG BEI **ER JIA** 250VAC, 10A, standard sheet C14 ST-A01-003J cURus **ELECTRONIC CO** type LTD ZHEJIANG LECI 250VAC, 2.5A, standard sheet C8 **ELECTRONICS** DB-8 cURus type CO LTD RICH BAY CO 250VAC, 2.5A, standard sheet C8 R-201SN90 cURus LTD type

Issued: 16-Dec-2020

4.0 (4.0 Critical Components						
Photo #	Item no.1	Name	Manufacturer/ trademark ²	Type / model ²	Technical data and securement means	Mark(s) of conformity	
			SUN FAIR ELECTRIC WIRE & CABLE (HK) CO LTD	S-01	250VAC, 2.5A, standard sheet C8 type	cURus	
			TECX-UNIONS TECHNOLOGY CORP	SO-222	250VAC, 2.5A, standard sheet C8 type	cURus	
			RONG FENG INDUSTRIAL CO LTD	RF-180	250VAC, 2.5A, standard sheet C8 type	cURus	
			INALWAYS CORP	0721	250VAC, 2.5A, standard sheet C8 type	cURus	
			ZHE JIANG BEI ER JIA ELECTRONIC CO LTD	ST-A03-005	250VAC, 2.5A, standard sheet C8 type	cURus	
			SHENZHEN DELIKANG ELECTRONICS TECHNOLOGY CO LTD	CDJ-8	250VAC, 2.5A, standard sheet C8 type	cURus	
			HCR Electronics Co Ltd	SK05	250VAC, 10A, standard sheet C18 type	cURus	
			RONG FENG INDUSTRIAL CO LTD	SS-120	250VAC, 10A, standard sheet C18 type	cURus	
			CONQUER ELECTRONICS CO LTD	MST series	For F1 and F2, F2 is optional; T1.6A, 250V	cURus	
			EVER ISLAND ELECTRIC CO LTD & WALTER ELECTRIC	2010	For F1 and F2, F2 is optional; T1.6A, 250V	cURus	
			EVER ISLAND ELECTRIC CO LTD & WALTER ELECTRIC	ICP	For F1 and F2, F2 is optional; T1.6A, 250V	cURus	
			BEL FUSE INC	RST series	For F1 and F2, F2 is optional; T1.6A, 250V	cURus	
			COOPER BUSSMANN LLC	SS-5	For F1 and F2, F2 is optional; T1.6A, 250V	cURus	
			SHENZHEN LANSON ELECTRONICS CO LTD	SMT	For F1 and F2, F2 is optional; T1.6A, 250V	cURus	
5	4	Fuse	DAS & SONS INTERNATIONAL LTD	385T series	For F1 and F2, F2 is optional; T1.6A, 250V	cURus	
			DONGGUAN BETTER ELECTRONICS TECHNOLOGY CO LTD	932	For F1 and F2, F2 is optional; T1.6A, 250V	cURus	
			HOLLYLAND CO LTD	5ET	For F1 and F2, F2 is optional; T1.6A, 250V	cURus	

Issued: 16-Dec-2020

4.0 (Critic	al Components				
Photo #	Item no.1	Name	Manufacturer/ trademark ²	Type / model ²	Technical data and securement means	Mark(s) of conformity
			SUNNY EAST ENTERPRISE CO LTD	CFD series	For F1 and F2, F2 is optional; T1.6A, 250V	cURus
			CONQUER ELECTRONICS CO LTD	MET series	For F1 and F2, F2 is optional; T1.6A, 250V	cURus
			ZHONG SHAN LANBAO ELECTRICAL APPLIANCES CO LTD	RTI-10 series	For F1 and F2, F2 is optional; T1.6A, 250V	cURus
6	5	Bridging resistor	TY-OHM (SUZHOU) ELECTRONIC WORKS CO LTD	RT	10MΩ, 1W	cURus
	J	(Optional)	YAGEO COMPONENTS (SUZHOU) CO LTD	ннv	10MΩ, 1W	cURus
			CHENG TUNG INDUSTRIAL CO LTD	СТХ	For CX1; Min. 300VAC, Max. 0.47µF, -40~+110°C, X1 or X2	cURus
			TENTA ELECTRIC INDUSTRIAL CO LTD	MEX	For CX1; Min. 250VAC, Max. 0.47μF, -40~+100°C, X1 or X2	cURus
			JOEY ELECTRONICS (DONG GUAN) CO LTD	MPX	For CX1; Min. 300VAC, Max. 0.47μF, -40~+110°C, X1 or X2	cURus
			ULTRA TECH XIPHI ENTERPRISE CO LTD	HQX	For CX1; Min. 250VAC, Max. 0.47μF, -40~+110°C, X2	cURus
			YUON YU ELECTRONICS CO LTD	MPX Series	For CX1; Min. 250VAC, Max. 0.47μF, -40~+100°C, X2	cURus
15	6	X capacitor (Optional)	SINHUA ELECTRONICS (HUZHOU) CO LTD	MPX	For CX1; Min. 250VAC, Max. 0.47μF, -40~+110°C, X1 or X2	cURus
			JIANGSU XINGHUA HUAYU ELECTRONICS CO LTD	MPX	For CX1; Min. 250VAC, Max. 0.47μF, -40~+100°C, X2	cURus
			DAIN ELECTRONICS CO LTD	MPX	For CX1; Min. 250VAC, Max. 0.47µF, -40~+110°C, X1 or X2	cURus
			DAIN ELECTRONICS CO LTD	MEX	For CX1; Min. 250VAC, Max. 0.47µF, -40~+110°C, X1 or X2	cURus
			DAIN ELECTRONICS CO LTD	NPX	For CX1; Min. 250VAC, Max. 0.47µF, -40~+110°C, X1 or X2	cURus

4.0	Critic	al Components				
Photo #	Item no.1	Name	Manufacturer/ trademark ²	Type / model ²	Technical data and securement means	Mark(s) of conformity
			SHENZHEN JINGHAO CAPACITOR CO LTD	CBB62B	For CX1; Min. 250VAC, Max. 0.47μF, -40~+110°C, X2	cURus
			THINKING ELECTRONIC INDUSTRIAL CO LTD	TVR10471K	For MOV1; Max. Continuous voltage: min 300Vac(rms), 85°C	cURus
			THINKING ELECTRONIC INDUSTRIAL CO LTD	TVR14471K	For MOV1; Max. Continuous voltage: min 300Vac(rms), 85°C	cURus
			CENTRA SCIENCE CORP	CNR-10D471K	For MOV1; Max. Continuous voltage: min 300Vac(rms), 105°C	cURus
			CENTRA SCIENCE CORP	CNR-14D471K	For MOV1; Max. Continuous voltage: min 300Vac(rms), 105°C	cURus
		Varistor (Optional)	SUCCESS ELECTRONICS CO LTD	SVR10D471K	For MOV1; Max. Continuous voltage: min 300Vac(rms), 105°C	cURus
			SUCCESS ELECTRONICS CO LTD	SVR14D471K	For MOV1; Max. Continuous voltage: min 300Vac(rms), 105°C	cURus
5	7		WALSIN TECHNOLOGY CORP	VZ14D471K	For MOV1; Max. Continuous voltage: min 300Vac(rms), 85°C	cURus
			LIEN SHUN ELECTRONICS CO LTD	14D471K	For MOV1; Max. Continuous voltage: min 300Vac(rms), 105°C	cURus
			CERAMATE TECHNICAL CO LTD	10D471K	For MOV1; Max. Continuous voltage: min 300Vac(rms), 105°C	cURus
			CERAMATE TECHNICAL CO LTD	14D471K	For MOV1; Max. Continuous voltage: min 300Vac(rms), 105°C	cURus
			BRIGHTKING (SHENZHEN) CO LTD	14D471K	For MOV1; Max. Continuous voltage: min 300Vac(rms), 105°C	cURus
			BRIGHTKING (SHENZHEN) CO LTD	10D471K	For MOV1; Max. Continuous voltage: min 300Vac(rms), 105°C	cURus
			JOYIN CO LTD	10N471K	For MOV1; Max. Continuous voltage: min 300Vac(rms), 85°C	cURus
			JOYIN CO LTD	14N471K	For MOV1; Max. Continuous voltage: min 300Vac(rms), 85°C	cURus

4.0 (Critic	al Components				
Photo #	Item no.1	Name	Manufacturer/ trademark ²	Type / model ²	Technical data and securement means	Mark(s) of conformity
			TDK CORPORATION	CD	Y1, AC250V, max 4700pF, -25~+85°C; For CY1 and CY2	cURus
			SUCCESS ELECTRONICS CO LTD	SE	Y1, AC250V, max 4700pF, -40~+125°C; For CY1 and CY2	cURus
			SUCCESS ELECTRONICS CO LTD	SB	Y1, AC250V, max 4700pF, -40~+125°C; For CY1 and CY2	cURus
			MURATA MFG CO LTD	кх	Y1, AC250V, max 4700pF, -40~+125°C; For CY1 and CY2	cURus
5	8	Y capacitor (Optional)	WALSIN TECHNOLOGY CORP	AH series	Y1, AC250V, max 4700pF, -40~+125°C; For CY1 and CY2	cURus
			JYA-NAY CO LTD	JN	Y1, AC250V, max 4700pF, -25~+125°C; For CY1 and CY2	cURus
			HAOHUA ELECTRONIC CO	СТ7	Y1, AC250V, max 4700pF, -30~+125°C; For CY1 and CY2	cURus
			JERRO ELECTRONICS CORP	JX	Y1, AC250V, max 4700pF, -40~+125°C; For CY1 and CY2	cURus
			JYH CHUNG ELECTRONICS CO LTD	JD	Y1, AC400V, max 4700pF, -40~+85°C; For CY1 and CY2	cURus
			EVERLIGHT ELECTRONICS CO LTD	EL817	For U3; Double protection optical isolators, providing 5000 vac isolation	cURus
			COSMO ELECTRONICS CORP	K1010	For U3; Double protection optical isolators, providing 5000 vac isolation	cURus
			COSMO ELECTRONICS CORP	KP1010	For U3; Double protection optical isolators, providing 5000 vac isolation	cURus
			LITE-ON TECHNOLOGY CORP	LTV-817	For U3; Double protection optical isolators, providing 5300 vac isolation	cURus
			FAIRCHILD SEMICONDUCTO R CORP	H11A817B	For U3; Double protection optical isolators, providing 5000 vac isolation	cURus
17	9	Photo coupler	FAIRCHILD SEMICONDUCTO R CORP	FOD817B	For U3; Double protection optical isolators, providing 5000 vac isolation	cURus
			SHARP CORP ELECTRONIC COMPONENTS AND DEVICES BU	PC817	For U3; Double protection optical isolators, providing 5000 vac isolation	cURus
			BRIGHT LED	BPC-817 A/B/C/D/L	For U3; Double protection optical	cURus
			ELECTRONICS	BPC-817M	isolators, providing 5000 vac	cURus
			CORP	BPC-817S	isolation	cURus
			TOSHIBA CORP, SEMICONDUCTO R CO DISCRETE SEMICONDUCTO	TLP781F	For U3; Double protection optical isolators, providing 5000 vac isolation	cURus
		SEMICONDUCTO R DIV		isolation		

	Critica	al Components				
Photo #	Item no.1	Name	Manufacturer/ trademark ²	Type / model ²	Technical data and securement means	Mark(s) of conformity
11-			WALEX ELECTRONIC (WUXI) CO LTD	T2	Min. 1.6 mm thickness, min. V-0, 130°C	cURus
			WALEX ELECTRONIC (WUXI) CO LTD	T2A	Min. 1.6 mm thickness, min. V-0, 130°C	cURus
			WALEX ELECTRONIC (WUXI) CO LTD	T2B	Min. 1.6 mm thickness, min. V-0, 130°C	cURus
			WALEX ELECTRONIC (WUXI) CO LTD	T4	Min. 1.6 mm thickness, min. V-0, 130°C	cURus
			DONGGUAN HE TONG ELECTRONICS CO LTD	CEM1	Min. 1.6 mm thickness, min. V-0, 130°C	cURus
			DONGGUAN HE TONG ELECTRONICS CO LTD	2V0	Min. 1.6 mm thickness, min. V-0, 130°C	cURus
			DONGGUAN HE TONG ELECTRONICS CO LTD	FR4	Min. 1.6 mm thickness, min. V-0, 130°C	cURus
			CHEERFUL ELECTRONIC (HK) LTD	02	Min. 1.6 mm thickness, min. V-0, 130°C	cURus
			CHEERFUL ELECTRONIC (HK) LTD	03	Min. 1.6 mm thickness, min. V-0, 130°C	cURus
			CHEERFUL ELECTRONIC (HK) LTD	03A	Min. 1.6 mm thickness, min. V-0, 130°C	cURus
			DONGGUAN DAYSUN ELECTRONIC CO LTD	DS2	Min. 1.6 mm thickness, min. V-0, 130°C	cURus
			SUZHOU CITY YILIHUA ELECTRONICS CO LTD	YLH-1	Min. 1.6 mm thickness, min. V-0, 130°C	cURus
			JOI IANGI IAI AILA	04V0	Min. 1.6 mm thickness, min. V-0, 130°C	cURus
			PRECISION ELECTRONIC CO	03V0	Min. 1.6 mm thickness, min. V-0, 130°C	cURus
16	10	PCB	LTD	02V0	Min. 1.6 mm thickness, min. V-0, 130°C	cURus
			BRITE PLUS ELECTRONICS (SUZHOU) CO LTD	DKV0-3A	Min. 1.6 mm thickness, min. V-0, 130°C	cURus
			BRITE PLUS ELECTRONICS (SUZHOU) CO LTD	DGV0-3A	Min. 1.6 mm thickness, min. V-0, 130°C	cURus
			KUOTIANG ENT LTD	C-2	Min. 1.6 mm thickness, min. V-0, 130°C	cURus

Issued: 16-Dec-2020

4.0	1.0 Critical Components							
Photo #	Item no.1	Name	Manufacturer/ trademark ²	Type / model ²	Technical data and securement means	Mark(s) of conformity		
			KUOTIANG ENT LTD	C-2A	Min. 1.6 mm thickness, min. V-0, 130°C	cURus		
			PACIFIC WIN INDUSTRIAL LTD	PW-02	Min. 1.6 mm thickness, min. V-0, 130°C	cURus		
			PACIFIC WIN INDUSTRIAL LTD	PW-03	Min. 1.6 mm thickness, min. V-0, 130°C	cURus		
			SHENZHEN TONGCHUANGXI N ELECTRONICS CO LTD	тсх	Min. 1.6 mm thickness, min. V-0, 130°C	cURus		
			YUANMAN PRINTED CIRCUIT CO LTD	1V0	Min. 1.6 mm thickness, min. V-0, 130°C	cURus		
			SUZHOU XINKE ELECTRONICS CO LTD	XK-2	Min. 1.6 mm thickness, min. V-0, 130°C	cURus		
			SUZHOU XINKE ELECTRONICS CO LTD	XK-3	Min. 1.6 mm thickness, min. V-0, 130°C	cURus		
			KUNSHAN CITY HUA SHENG CIRCUIT BOARD CO LTD	HS-S	Min. 1.6 mm thickness, min. V-0, 130°C	cURus		
			JIANGSU DIFEIDA ELECTRONICS CO LTD	DFD-1	Min. 1.6 mm thickness, min. V-0, 130°C	cURus		
			HUIZHOU SHUNJIA ELECTRONICS CO LTD	SJ-B	Min. 1.6 mm thickness, min. V-0, 130°C	cURus		
			Various	Various	Min. 1.6 mm thickness, min. V-0, 130°C, Fully comply with UL 796	cURus		

4.0 Critical Components Photo Mark(s) of Manufacturer/ Item Technical data and securement conformity Name Type / model² no.1 trademark² means # KUNSHAN NEW **ZHICHENG** Min. 20 AWG, Min. 300V, Min. **ELECTRONICS** 1015 cURus 80°C **TECHNOLOGIES** CO LTD KUNSHAN NEW **ZHICHENG** Min. 20 AWG, Min. 300V, Min. **ELECTRONICS** 1007 cURus 80°C **TECHNOLOGIES** CO LTD KUNSHAN NEW ZHICHENG Min. 20 AWG, Min. 300V, Min. cURus **ELECTRONICS** 1185 80°C **TECHNOLOGIES** CO LTD ZHUANG SHAN CHUAN **ELECTRICAL** Min. 20 AWG, Min. 300V, Min. 1015 cURus 80°C **PRODUCTS** (KUNSHAN) CO LTD ZHUANG SHAN CHUAN ELECTRICAL Min. 20 AWG, Min. 300V, Min. 1007 cURus **PRODUCTS** 80°C (KUNSHAN) CO LTD ZHUANG SHAN CHUAN **ELECTRICAL** Min. 20 AWG, Min. 300V, Min. cURus 1185 **PRODUCTS** 80°C (KUNSHAN) CO LTD **DONGGUAN** CHUANTAI WIRE Min. 20 AWG, Min. 300V, Min. 1015 cURus PRODUCTS CO 80°C LTD **DONGGUAN** CHUANTAI WIRE Min. 20 AWG, Min. 300V, Min. 1007 cURus PRODUCTS CO 80°C LTD DONGGUAN CHUANTAI WIRE Min. 20 AWG, Min. 300V, Min. 1185 cURus PRODUCTS CO 80°C LTD YONG HAO **ELECTRICAL** Min. 20 AWG, Min. 300V, Min. 1015 cURus **INDUSTRY CO** 80°C LTD YONG HAO Earthing wire for **ELECTRICAL** Min. 20 AWG, Min. 300V, Min. 5 11 1007 cURus Class I models INDUSTRY CO 80°C LTD

Issued: 16-Dec-2020

4.0	Critic	al Components				
Photo #	Item no.1	Name	Manufacturer/ trademark ²	Type / model ²	Technical data and securement means	Mark(s) of conformity
			YONG HAO ELECTRICAL INDUSTRY CO LTD	1185	Min. 20 AWG, Min. 300V, Min. 80°C	cURus
			DONGGUAN GUNEETAL WIRE & CABLE CO LTD	1015	Min. 20 AWG, Min. 300V, Min. 80°C	cURus
			DONGGUAN GUNEETAL WIRE & CABLE CO LTD	1007	Min. 20 AWG, Min. 300V, Min. 80°C	cURus
			DONGGUAN GUNEETAL WIRE & CABLE CO LTD	1185	Min. 20 AWG, Min. 300V, Min. 80°C	cURus
			SHENG YU ENTERPRISE CO LTD	1015	Min. 20 AWG, Min. 300V, Min. 80°C	cURus
			SHENG YU ENTERPRISE CO LTD	1007	Min. 20 AWG, Min. 300V, Min. 80°C	cURus
			SHENG YU ENTERPRISE CO LTD	1185	Min. 20 AWG, Min. 300V, Min. 80°C	cURus
			KUNSHAN XINGHONGMEN G ELECTRONIC CO LTD	1015	Min. 20 AWG, Min. 300V, Min. 80°C	cURus
			KUNSHAN XINGHONGMEN G ELECTRONIC CO LTD	1007	Min. 20 AWG, Min. 300V, Min. 80°C	cURus
			KUNSHAN XINGHONGMEN G ELECTRONIC CO LTD	1185	Min. 20 AWG, Min. 300V, Min. 80°C	cURus
			SUZHOU YEMAO ELECTRONIC CO LTD	1015	Min. 20 AWG, Min. 300V, Min. 80°C	cURus
			SUZHOU YEMAO ELECTRONIC CO LTD	1007	Min. 20 AWG, Min. 300V, Min. 80°C	cURus
			SUZHOU YEMAO ELECTRONIC CO LTD	1185	Min. 20 AWG, Min. 300V, Min. 80°C	cURus
			Various	Various	Min. 20 AWG, Min. 300V, Min. 80°C	cURus

4.0 (0 Critical Components						
Photo #	Item no.1	Name	Manufacturer/ trademark ²	Type / model ²	Technical data and securement means	Mark(s) of conformity	
			SHENZHEN WOER HEAT- SHRINKABLE MATERIAL CO LTD	RSFR	600V, 125°C	cURus	
			SHENZHEN WOER HEAT- SHRINKABLE MATERIAL CO LTD	RSFR-H	600V, 125°C	cURus	
			SHENZHEN WOER HEAT- SHRINKABLE MATERIAL CO LTD	RSFR-HPF	600V, 125°C	cURus	
		Heat-shrinkable	QIFURUI ELECTRONICS CO	QFR-h	600V, 125°C	cURus	
5	12	tubing	DONGGUAN SALIPT CO LTD	SALIPT S-901- 300	Min. 300V, 125°C	cURus	
			DONGGUAN SALIPT CO LTD	SALIPT S-901- 600	Min. 300V, 125°C	cURus	
			GUANGZHOU KAIHENG ENTERPRISE GROUP	K-2 (+)	Min. 300V, 125°C	cURus	
			GUANGZHOU KAIHENG ENTERPRISE GROUP	K-2 (CB)	Min. 300V, 125°C	cURus	
			CHANGYUAN ELECTRONICS (SHENZHEN) CO LTD	CB-HFT	Min. 300V, 125°C	cURus	

4.0 (Critical Components							
Photo #	Item no.1		Manufacturer/ trademark ²	Type / model ²	Technical data and securement means	Mark(s) of conformity		
			FORMEX,DIV OF IL TOOL WORKS INC, FRMRLY FASTEX, DIV OF IL TOOL WORKS INC	FORMEX GK series	V-0, min. 0.4 mm thickness, 115°C	cURus		
			MIANYANG LONGHUA FILM CO LTD	PP-WT-20	VTM-0, min. 0.4 mm thickness, 65°C	cURus		
			SKC CO LTD	SH71S	VTM-2, min. 0.4 mm thickness, 105°C	cURus		
			TORAY INDUSTRIES INC	Lumirror H10	VTM-2, min. 0.4 mm thickness, 105°C	cURus		
			SABIC INNOVATIVE PLASTICS US L L C	FR60 series	V-0, min. 0.4 mm thickness, 130°C	cURus		
			SABIC INNOVATIVE PLASTICS US L L C	FR63 series	V-0, min. 0.4 mm thickness, 130°C	cURus		
21	12	Inculating cheet	SABIC INNOVATIVE PLASTICS US L L C	FR65 series	V-0, min. 0.4 mm thickness, 130°C	cURus		
21	13	Insulating sheet	SABIC INNOVATIVE PLASTICS US L L C	FR7 series	V-0, min. 0.4 mm thickness, 130°C	cURus		
			SABIC INNOVATIVE PLASTICS US L L C	FR700 series	V-0, min. 0.4 mm thickness, 130°C	cURus		
			MIANYANG LONGHUA FILM CO LTD	PP-BK series	V-0, min. 0.4 mm thickness, 80°C	cURus		
			MIANYANG LONGHUA FILM CO LTD	PP-WT series	V-0, min. 0.4 mm thickness, 80°C	cURus		
			ITW ELECTRONICS COMPONENTS/ PRODUCTS (SHANGHAI) CO LTD	FORMEX-18	V-0, min. 0.4 mm thickness, 100°C	cURus		
			ITW ELECTRONICS COMPONENTS/ PRODUCTS (SHANGHAI) CO LTD	FORMEX-17	V-0, min. 0.4 mm thickness, 100°C	cURus		

4.0 (.0 Critical Components						
Photo #	Item no.1	Name	Manufacturer/ trademark ²	Type / model ²	Technical data and securement means	Mark(s) of conformity	
				TF042	For model GT*96180 series, output voltage range:5.0V-8.0V; Class B with insulation system below.	NR	
				TF043	For model GT*96180 series, output voltage range:8.1V-14.9V; Class B with insulation system below.	NR	
				TF044	For model GT*96180 series, output voltage range:15.0V-18.9V; Class B with insulation system below.	NR	
				TF045	For model GT*96180 series, output voltage range:19.0V-30.0V; Class B with insulation system below.	NR	
			GlobTek INC	TF046	For model GT*96180 series, output voltage range:30.1V-48.0V; Class B with insulation system below.	NR	
				TF064	For model GT*96180 POE series, output voltage: 18V; Class B with insulation system below.	NR	
				TF065	For model GT*96180 POE series, output voltage: 24V; Class B with insulation system below.	NR	
				TF066	For model GT*96180 POE series, output voltage: 36V; Class B with insulation system below.	NR	
				TF067	For model GT*96180 POE series, output voltage: 48V; Class B with insulation system below.	NR	
				TF063	For model GT*96180 POE series, output voltage: 54V, 56V; Class B with insulation system below.	NR	
				TF042	For model GT*96180 series, output voltage range:5.0V-8.0V; Class B with insulation system below.	NR	
				TF043	For model GT*96180 series, output voltage range:8.1V-14.9V; Class B with insulation system below.	NR	
				TF044	For model GT*96180 series, output voltage range:15.0V-18.9V; Class B with insulation system below.	NR	

4.0 (4.0 Critical Components						
Photo #	Item no.1	Name	Manufacturer/ trademark ²	Type / model ²	Technical data and securement means	Mark(s) of conformity	
				TF045	For model GT*96180 series, output voltage range:19.0V-30.0V; Class B with insulation system below.	NR	
			ENG ELECTRIC	TF046	For model GT*96180 series, output voltage range:30.1V-48.0V; Class B with insulation system below.	NR	
			COLID	TF064	For model GT*96180 POE series, output voltage: 18V; Class B with insulation system below.	NR	
				TF065	For model GT*96180 POE series, output voltage: 24V; Class B with insulation system below.	NR	
				TF066	For model GT*96180 POE series, output voltage: 36V; Class B with insulation system below.	NR	
		4 Transformer (T1)		TF067	For model GT*96180 POE series, output voltage: 48V; Class B with insulation system below.	NR	
22	14			TF063	For model GT*96180 POE series, output voltage: 54V, 56V; Class B with insulation system below.	NR	
22	14		SHAN DONG BOAM ELECTRIC CO LTD	TF042	For model GT*96180 series, output voltage range:5.0V-8.0V; Class B with insulation system below.	NR	
					TF043	For model GT*96180 series, output voltage range:8.1V-14.9V; Class B with insulation system below.	NR
					TF044	For model GT*96180 series, output voltage range:15.0V-18.9V; Class B with insulation system below.	NR
				TF045	For model GT*96180 series, output voltage range:19.0V-30.0V; Class B with insulation system below.	NR	
				TF046	For model GT*96180 series, output voltage range:30.1V-48.0V; Class B with insulation system below.	NR	
				TF064	For model GT*96180 POE series, output voltage: 18V; Class B with insulation system below.	NR	
				TF065	For model GT*96180 POE series, output voltage: 24V; Class B with insulation system below.	NR	

Issued: 16-Dec-2020

4.0	0 Critical Components					
Photo #	Item no.1	Name	Manufacturer/ trademark ²	Type / model ²	Technical data and securement means	Mark(s) of conformity
				TF066	For model GT*96180 POE series, output voltage: 36V; Class B with insulation system below.	NR
				TF067	For model GT*96180 POE series, output voltage: 48V; Class B with insulation system below.	NR
				TF063	For model GT*96180 POE series, output voltage: 54V, 56V; Class B with insulation system below.	NR
				TF042	For model GT*96180 series, output voltage range:5.0V-8.0V; Class B with insulation system below.	NR
				TF043	For model GT*96180 series, output voltage range:8.1V-14.9V; Class B with insulation system below.	NR
				TF044	For model GT*96180 series, output voltage range:15.0V-18.9V; Class B with insulation system below.	NR
				TF045	For model GT*96180 series, output voltage range:19.0V-30.0V; Class B with insulation system below.	NR
			WUXI HAOPUWEI ELECTRONICS	TF046	For model GT*96180 series, output voltage range:30.1V-48.0V; Class B with insulation system below.	NR
			CO LTD	TF064	For model GT*96180 POE series, output voltage: 18V; Class B with insulation system below.	NR
				TF065	For model GT*96180 POE series, output voltage: 24V; Class B with insulation system below.	NR
				TF066	For model GT*96180 POE series, output voltage: 36V; Class B with insulation system below.	NR
				TF067	For model GT*96180 POE series, output voltage: 48V; Class B with insulation system below.	NR
				TF063	For model GT*96180 POE series, output voltage: 54V, 56V; Class B with insulation system below.	NR

4.0 (I.0 Critical Components					
Photo #	Item no.1	Name	Manufacturer/ trademark ²	Type / model ²	Technical data and securement means	Mark(s) of conformity
			ENG ELECTRIC CO LTD	ENG130-1	Class B	cURus
			GLOBTEK INC	GTX-130-TM	Class B	cURus
		Insulation system	SHAN DONG BOAM ELECTRIC	BOAM-01	Class B	cURus
22	14a	(Not shown)	COLTD	B1	Class B	cURus
			WUXI HAOPUWEI ELECTRONICS CO LTD	ZT-130	Class B	cURus
			CHANG CHUN PLASTICS CO LTD	T375J	V-0, 150°C, thickness 0,45 mm min.	cURus
			CHANG CHUN PLASTICS CO LTD	T375HF	V-0, 150°C, thickness 0,45 mm min.	cURus
31	14b	4b Bobbin	CHANG CHUN PLASTICS CO LTD	4130	V-0, 140°C, thickness 0,74 mm min.	cURus
			SUMITOMO BAKELITE CO LTD	PM-9820	V-0, 150°C, thickness 0,45 mm min.	cURus
			HITACHI CHEMICAL CO LTD	CP-J-8800	V-0, 150°C, thickness 0,45 mm min.	cURus
			PACIFIC ELECTRIC WIRE & CABLE	UEWN/U	MW28-C, 130°C	cURus
			(SHENZHEN) CO LTD	UEWS/U	MW75-C, 130°C	cURus
			JUNG SHING	UEW-4	MW75-C, 130°C	cURus
			WIRE CO LTD	UEY-2	MW28-C, 130°C	cURus
			JIANGSU HONGLIU MAGNET WIRE TECHNOLOGY CO LTD	2UEW/130	MW75-C, 130°C	cURus
26	14c	4c Magnet wire	CHANGZHOU DAYANG WIRE & CABLE CO LTD	2UEW/130	MW75-C, 130°C	cURus
			WUXI JUFENG COMPOUND LINE CO LTD	2UEWB	MW75#, 130°C	cURus
			JIANGSU DARTONG M & E CO LTD	UEW	MW75-C, 130°C	cURus
			SHANDONG SAINT ELECTRIC CO LTD	UEW/130	MW75#, 130°C	cURus

4.0 (I.0 Critical Components					
Photo #	Item no.1	Name	Manufacturer/ trademark ²	Type / model ²	Technical data and securement means	Mark(s) of conformity
			ZHEJIANG LANGLI ELECTRIC EQUIPMENTS CO LTD	UEW	MW79#, 130°C	cURus
			GREAT LEOFLON INDUSTRIAL CO LTD	TRW(B)	Reinforced Insulation, rated 130°C (Class B), 1.41 kVolts peak for Information Technology;	cURus
			COSMOLINK CO LTD	TIW-M(B)	Reinforced Insulation, rated 130°C (Class B), 1.41 kVolts peak for Information Technology;	cURus
			FURUKAWA ELECTRIC CO LTD	TEX-E	Reinforced Insulation, rated 130°C (Class B), 1.41 kVolts peak for Information Technology;	cURus
		Triple-insulated	TOTOKU ELECTRIC CO LTD	TIW-2	Reinforced Insulation, rated 130°C (Class B), 1.40 kVolts peak for Information Technology;	cURus
28	14d	wire	E&B TECHNOLOGY CO LTD	E&B-XXXB	Reinforced Insulation, rated 130°C (Class B), 1.40 kVolts peak for Information Technology;	cURus
			E&B TECHNOLOGY CO LTD	E&B-XXXB-1	Reinforced Insulation, rated 130°C (Class B), 1.40 kVolts peak for Information Technology;	cURus
			CHANGYUAN ELECTRONICS (SHENZHEN) CO LTD	CB-TIW	Reinforced Insulation, rated 130°C (Class B), 1.41 kVolts peak for Information Technology;	cURus
			SHENZHEN JIUDING NEW MATERIAL CO LTD	DTIW-B	Reinforced Insulation, rated 130°C (Class B), 1.40 kVolts peak for Information Technology;	cURus
			3M COMPANY	1350F-1	130°C	cURus
			ELECTRICAL MARKETS DIV	1350T-1	130°C	cURus
			(EMD)	44	130°C	cURus
			BONDTEC PACIFIC CO LTD	370S	130°C	cURus
			JINGJIANG YAHUA	PZ	130°C	cURus
			PRESSURE	СТ	130°C	cURus
24	14e	Insulating tape	SENSITIVE GLUE	WF	130°C	cURus
			JINGJIANG JINGYI ADHESIVE PRODUCT CO LTD	JY25-A	130°C	cURus
			CHANG SHU LIANG YI TAPE INDUSTRY CO LTD	LY-XX	130°C	cURus

4.0 (I.0 Critical Components					
Photo #	Item no.1	Name	Manufacturer/ trademark ²	Type / model ²	Technical data and securement means	Mark(s) of conformity
			GREAT HOLDING INDUSTRIAL CO LTD	TFT	300V, 200°C	cURus
			GREAT HOLDING INDUSTRIAL CO LTD	TFS	600V, 200°C	cURus
28	14f	PTFE tubing	SHENZHEN WOER HEAT- SHRINKABLE MATERIAL CO LTD	WF	600V, 200°C	cURus
	CHANGYUAN ELECTRONICS (SHENZHEN) CO LTD CHANGYUAN ELECTRONICS (SHENZHEN) CO LTD CB-TT-T 300V, 200°C 600V, 200°C	300V, 200°C	cURus			
			ELECTRONICS (SHENZHEN) CO	CB-TT-S	600V, 200°C	cURus
		Adhesive-Type Label (Not shown)	DONGGUAN XIANGQUAN PRINTING CO LTD	XQ03	Temperature range: -40~+80°C;	cURus
			FAN JA PAPER PRINTING CO LTD	FJ-03-3	Temperature range: -40~+80°C;	cURus
			FAN JA PAPER PRINTING CO LTD	FJ07	Temperature range: -40~+80°C;	cURus
			E-LIN ADHESIVE LABEL CO LTD	EL-15	Temperature range: -40~+80°C;	cURus
1	15		SHENZHEN CORWIN PRINTING CO LTD	CW-01	Temperature range: -40~+80°C;	cURus
			YUEN CHANG SPECIAL PRINTING (SHENZHEN) CO LTD	JL-08	Temperature range: 0~+80°C;	cURus
			GlobTek	Various	Permanently secured Engraving or Silkscreen or Laser printing	NR
NOT			Various	Various	Temperature range: min40 ~+80°C; Certified according UL 969.	cETLus cULus cCSAus

NOTES:

- 1) Not all item numbers are indicated (called out) in the photos, as their location is obvious.
- 2) "Various" means any type, from any manufacturer that complies with the "Technical data and securement means" and meets the "Mark(s) of conformity" can be used.
- 3) Indicates specific marks to be verified, which assures the agreed level of surveillance for the component. "NR" indicates Unlisted and only visual examination is necessary. "See 5.0" indicates Unlisted components or assemblies to be evaluated periodically refer to section 5.0 for details.

Issued: 16-Dec-2020

Report No. 200903072SHA-002

Issued: 16-Dec-2020 Page 38 of 55 GlobTek, Inc. Revised: None

5.0 Critical Unlisted CEC Components

No Unlisted CEC components are used in this report.

6.0 Critical Features

<u>Recognized Component</u> - A component part, which has been previously evaluated by an accredited certification body with restrictions and must be evaluated as part of the basic product considering the restrictions as specified by the Conditions of Acceptability.

<u>Listed Component</u> - A component part, which has been previously Listed or Certified by an accredited Certification Organization with no restrictions and is used in the intended application within its ratings.

<u>Unlisted Component</u> - A part that has not been previously evaluated to the appropriate designated component standard. It may also be a Listed or Recognized component that is being used outside of its evaluated Listing or component recognition.

<u>Critical Features/Components</u> - An essential part, material, subassembly, system, software, or accessory of a product that has a direct bearing on the product's conformance to applicable requirements of the product standard.

<u>Construction Details</u> - For specific construction details, reference should be made to the photographs and descriptions. All dimensions are approximate unless specified as exact or within a tolerance. In addition to the specific construction details described in this Report, the following general requirements also apply.

- Spacing In primary circuits, 1.5 mm minimum spacing are maintained through air and 2.4 mm minimum spacing are maintained over surfaces of insulating material between current-carrying parts of opposite polarity and 3.0 mm minimum spacing are maintained through air and 4.8 mm minimum spacing are maintained over surfaces between such current-carrying parts and dead-metal parts or low voltage isolated circuits.
- 2. <u>Mechanical Assembly</u> Components such as switches, fuseholders, connectors, wiring terminals and display lamps are mounted and prevented from shifting or rotating by the use of lockwashers, starwashers, or other mounting format that prevents turning of the component.
- 3. <u>Corrosion Protection</u> All ferrous metal parts are protected against corrosion by painting, plating or the equivalent.
- 4. <u>Accessibility of Live Parts</u> For adapter models, all uninsulated live parts in primary circuitry are housed within a non-metallic enclosure constructed with no openings and metal enclosure earthed with ventilation holes other than those specifically described in Sections 4 and 5.
- 5. <u>Grounding</u> For adapter models with earthing connection, all exposed dead-metal parts and all dead-metal parts within the enclosure that are exposed are connected to the grounding lead of the power supply cord and the equipment grounding terminal. For adapter models without earthing connection, the products are not provided with grouding means as they are reinforced insulated.
- 6. Polarized Connection This product is provided with a non-polarized power supply connection.
- 7. Internal Wiring Internal wiring is routed away from sharp or moving parts. Internal wiring leads terminating in soldered connections are made mechanically secure prior to soldering. Recognized Component separable (quick disconnect) connectors of the positive detent type, closed loop connectors, or other types specifically described in the text of this report are also acceptable as internal wiring terminals. At pointswhere internal wiring passes through metal walls or partitions, the wiring insulation is protected against abrasion or damage by plastic bushings or grommets. All wiring is minimum 24AWG, with a minimum rating of 300V, 80°C.
- 8. <u>Schematics</u> Refer to Illustration No(s). 2a&2b, 3a&3b for schematics & PCB layout requiring verification during Field Representative Inspection Audits.
- Transformer Supplier records must be provided that indicate the received shipment of transformers (section 4.0, item 14) was constructed as indicated in Illustrations 5. These records must be available at the factory for inspection on every received shipment.
- 10. <u>Markings</u> The product is marked on a labeling system as described in item No. 15 of Section 4.0 as follows: brand name, model number, electrical ratings, manufacturer. Refer to Illustration No. 4 for details..
- 11. <u>Safety Instructions</u> Instructions for installation and use of this product are provided by the manufacturer. They are kept in file and need not be repeated here.

Issued: 16-Dec-2020 Page 40 of 55 Revised: None GlobTek, Inc.

7.0 Illustrations

Illustration 1 - Model list

GT*96180-**** Interchangeable plug models

Model	Output Voltage	Max. output current	Max. output power
GT*96180-*07**	5-7V	3.6A	18W
GT*96180-*11**	7.1-11V	2.53A	18W
GT*96180-*17.9**	11.1-17.9V	1.62A	18W
GT*96180-*30**	18-30V	1.0A	18W
GT*96180-*38**	30.1-38V	0.6A	18W
GT*96180-*48**	38.1-48V	0.47A	18W

GT*96180-***-T2/T2A/T3/T3A* Desktop models

O COLOR TELEFORM DOUBLE					
Model	Output Voltage	Max. output current	Max. output power		
GT*96180-*07*-T2/T2A/T3/T3A*	5-7V	3.6A	18W		
GT*96180-*11*-T2/T2A/T3/T3A*	7.1-11V	2.53A	18W		
GT*96180-*17.9*-T2/T2A/T3/T3A*	11.1-17.9V	1.62A	18W		
GT*96180-*30*-T2/T2A/T3/T3A*	18-30V	1.0A	18W		
GT*96180-*38*-T2/T2A/T3/T3A*	30.1-38V	0.6A	18W		
GT*96180-*48*-T2/T2A/T3/T3A*	38.1-48V	0.47A	18W		

GT*96180-***-T2/T2A/T3/T3A/R2/R3A-AP/PP/SP

Model	Output Voltage	Max. output current	Max. output power
GT-96180-*30-12.0-T2/T2A/T3/T3A- AP/PP/SP*	18V	1A	18W
GT-96180-*30-6.0-T2/T2A/T3/T3A- AP/PP/SP*	24V	0.75A	18W
GT-96180-*38-2.0-T2/T2A/T3/T3A- AP/PP/SP*	36V	0.5A	18W
GT-96180-*48-T2/T2A/T3/T3A- AP/PP/SP*	48V	0.375A	18W
GT-96180-*54-T2/T2A/T3/T3A- AP/PP/SP*	54V	0.33A	18W
GT-96180-*56-T2/T2A/T3/T3A- AP/PP/SP*	56V	0.32A	18W

Determination of accessible parts test

8.0 Test Summary

28-Sep-2020 to 12-Nov-2020 Project No. 200903072SHA **Evaluation Period** 0200928-03-Sample Rec. Date 28-Sep-2020 Condition Prototype Sample ID. 001~030 **Test Location** Building No.86, 1198 Qinzhou Road (North), Shanghai 200233, China Test Procedure Testing Lab Determination of the result includes consideration of measurement uncertainty from the test equipment and methods. The product was tested as indicated below with results in conformance to the relevant test criteria. The following tests were performed: Audio/Video, Information And Communication Technology Equipment - Part 1: Safety Requirements [UL 62368-1:2014 Ed.2] **Test Description** Audio/Video, Information and Communication Technology Equipment - Part 1: Safety Requirements (R2019) [CSA C22.2#62368-1:2014 Ed.2] Energy source classifications 4.2 Protection against energy sources 4.3 5.2 Classification and limits of electrical energy sources Classification of power sources (PS) and potential 6.2 10 N steady force test 4.6.2 Temperature test for insulating materials and touch 5.4.1.4, 9.0 temperature Determination of working voltage test 5.4.1.8 Ball pressure test 5.4.1.10.3 Clearances and creepage distances measurement 5.4.2, 5.4.3 Solid insulation measurement 5.4.4 Humidity conditioning test 5.4.8 5.4.9 Electric strength test Capacitor discharging test 5.5.2.2 Thermal energy source classifications 9.2 B.2.5 Input test Simulated single fault conditions tes **B.4** Marking durability test F.3.10 Transformer overload tests T.2 Steady force test - 10 N T.2 Steady force test - 250 N T.5 T.7 Drop test Stress relief Test T.8

8.1 Signatures					
A representative sa	mple of the product covered by	this report has been eva	aluated and found to comply with the		
applicable requirem	ents of the standards indicated	I in Section 1.0.			
Completed by:	Albert Zhou	Reviewed by:	Will Wang		
Title:	Engineer	Title:	Assistant Manager		
Signature:	Albert 2hou	Signature:	WYU Wang		

V.1

Issued: 16-Dec-2020

9.0 Correlation Page For Multiple Listings The following products, which are identical to those identified in this report except for model number and Listee name, are authorized to bear the ETL label under provisions of the Intertek Multiple Listing Program. GlobTek, Inc. **BASIC LISTEE** 186 Veterans Dr. Northvale, NJ 07647 Address USA Country ITE/ICT Power Supply **Product** MULTIPLE LISTEE 1 None Address Country **Brand Name** ASSOCIATED **MANUFACTURER** Address Country MULTIPLE LISTEE 1 MODELS **BASIC LISTEE MODELS** MULTIPLE LISTEE 2 None Address Country **Brand Name ASSOCIATED MANUFACTURER** Address Country **MULTIPLE LISTEE 2 MODELS BASIC LISTEE MODELS** MULTIPLE LISTEE 3 None Address Country **Brand Name ASSOCIATED MANUFACTURER** Address Country **MULTIPLE LISTEE 3 MODELS BASIC LISTEE MODELS**

Issued: 16-Dec-2020

Issued: 16-Dec-2020 Page 52 of 55 GlobTek, Inc. Revised: None

10.0 General Information

The Applicant and Manufacturer have agreed to produce, test and label ETL Listed products in accordance with the requirements of this Report. The Manufacturer has also agreed to notify Intertek and to request authorization prior to using alternate parts, components or materials.

COMPONENTS

Components used shall be those itemized in this Intertek report covering the product, including any amendments and/or revisions.

LISTING MARK

The ETL Listing mark applied to the products shall either be separable in form, such as labels purchased from Intertek, or on a product nameplate or other media only as specifically authorized by Intertek. Use of the mark is subject to the control of Intertek.

The mark must include the following four items:

- 1) applicable country identifiers "US" and/or "C" or "US", "C" and "EU"
- 2) the word "Listed" or "Classified" or "Recognized Component" (whichever is appropriate)
- 3) a control number issued by Intertek
- 4) a product descriptor that identifies the standards used for certification. Example:

For US standards, the words, "Conforms to" shall appear with the standard number along with the word, 'Standard" or "Std." Example: "Conforms to ANSI/UL Std. XX."

For Canadian standards, the words "Certified to CAN/CSA Standard CXX No. XX." shall be used, or abbreviated, "Cert. to CAN/CSA Std. CXX No. XX."

Can be used together when both standards are used.

Note: A facsimile must be submitted to Intertek, Attn: Follow-up Services for approval prior to use. The facsimile need not have a control number. A control number will be issued after signed Certification Agreements have been received by the Follow-up Services office, approval of the facsimile of your proposed Listing Mark, satisfactory completion of the Listing Report, and scheduling of a factory assessment in your facility.

MANUFACTURING AND PRODUCTION TESTS

Manufacturing and Production Tests shall be performed as required in this Report.

FOLLOW-UP SERVICE

Periodic unannounced audits of the manufacturing facility (and any locations authorized to apply the mark) shall be scheduled by Intertek. An audit report shall be issued after each visit. Special attention will be given to the following:

- 1. Conformance of the manufactured product to the descriptions in this Report.
- 2. Conformance of the use of the ETL mark with the requirements of this Report and the Certification Agreement.
- 3. Manufacturing changes.
- 4. Performance of specified Manufacturing and Production Tests.

In the event that the Intertek representative identifies non-conformance(s) to any provision of this Report, the Applicant shall take one or more of the following actions:

- 1. Correct the non-conformance.
- 2. Remove the ETL Mark from non-conforming product.
- 3. Contact the issuing product safety evaluation center for instructions.

Issued: 16-Dec-2020 Page 53 of 55 GlobTek, Inc. Revised: None

10.1 Evaluation of Unlisted Components

Because Unlisted Components are uncontrolled, and they do not fall under a third party follow up program, Intertek may require these components to be tested and/or evaluated at least once annually, more often for certain components, as part of the independent certification process. The Unlisted Components in Section 5.0 require testing and/or evaluation as indicated.

The Applicant will be notified, in writing, via the applicable contact methods, as defined in Section 1.0, when these components must be selected and sent to Component Evaluation Center (CEC) for reevaluation.

Due to particular testing requirements, some components may be requested to be shipped to specific labs. Thus, specific shipment destination(s) for each sample will be provided in the written notification.

> Managing CEC Location: Intertek Testing Services Shanghai Limited **ETL Component Evaluation Center** Building No. 86, 1198 Qinzhou Road (North) Shanghai 200233, China

Attn: Ms. Angela Han

Sample Disposition: Due to the destructive nature of the testing, all samples will be discarded at the conclusion of testing unless, the manufacturer specifically requests the return of the samples. The request for return must accompany the initial component shipment.

Report No. 200903072SHA-002 GlobTek, Inc.

11.0 Manufacturing and Production Tests

The manufacturer agrees to conduct the following Manufacturing and Production Tests as specified:

Required Tests

Dielectric Voltage Withstand Test

11.1 Dielectric Voltage Withstand Test

Method

One hundred percent of production of the products covered by this Report shall be subjected to a routine production line dielectric withstand test.

The test shall be conducted on products, which are fully assembled. Prior to applying the test potential, all switches, contactors, relays, etc., should be closed so that all primary circuits are energized by the test potential. If all primary circuits cannot be tested at one time, then separate applications of the test potential shall be made.

The test voltage specified below shall be applied between primary circuits and accessible dead-metal parts. The test voltage may be gradually increased to the specified value but must be maintained at the specified value for one second or one minute as required.

Test Equipment

The test equipment shall incorporate a transformer with an essentially sinusoidal output, a means to indicate the applied test potential, and an audible and/or visual indicator of dielectric breakdown.

The test equipment shall incorporate a voltmeter in the output circuit to indicate directly the applied test potential if the rated output of the test equipment is less than 500VA.

If the rated output of the test equipment is 500VA or more, the applied test potential may be indicated by either:

- 1 a voltmeter in the primary circuit;
- 2 a selector switch marked to indicate the test potential; or
- 3 a marking in a readily visible location to indicate the test potential for test equipment having a single test potential output.

In cases 2 and 3, the test equipment shall include a lamp or other visual means to indicate that the test potential is present at the test equipment output. All test equipment shall be maintained in current calibration.

Products Requiring Dielectric Voltage Withstand Test:		
Product - One sample from each shipment of Section 4.0 item 14:	Test Voltage	Test Time
Between primary circuit and secondary output	4000Vdc	1 min
Between secondary circuit and core	4000Vdc	1 min
Product - Model TF046 from each shipment of Section 4.0 item 14:	Test Voltage	Test Time
Between primary circuit and secondary output	4000Vdc	1 min
Between secondary circuit and core	4000Vdc	1 min
Product - Model TF067 from each shipment of Section 4.0 item 14:	Test Voltage	Test Time
Between primary circuit and secondary output	4000Vdc	1 min
Between secondary circuit and core	4000Vdc	1 min
Product - Model TF063 from each shipment of Section 4.0 item 14:	Test Voltage	Test Time
Between primary circuit and secondary output	4000Vdc	1 min
Between secondary circuit and core	4000Vdc	1 min
<u>Product</u>	Test Voltage	Test Time
All products covered by this Report.		
Between input circuit and accessible enclosure surface	3600Vdc	1 s
Between input circuit and secondary circuit/output terminal	3600Vdc	1 s

Issued: 16-Dec-2020

12.0 Revision Summary The following changes are in compliance with the declaration of Section 8.1: Date/ Project Handler/ Section Item Description of Change Proj # Site ID Reviewer None

Issued: 16-Dec-2020